

A Guide to Registering Bowlers with Bowling Arms

As of 1 May 2019, Bowls Australia made an amendment to their Artificial Devices Policy, which has removed the requirement for players to have the approval from their State Governing Body to use an artificial device (bowlers arm), or to have a medical certificate to use a bowlers arm.

Because of this update at the National Level it is no longer a requirement for Clubs to submit Doctors certificates or complete an official form for any bowler to use a bowling arm. Any bowler that requires the assistance of a bowling arm is welcome to use one.

Bowls Tasmania, along with the Bowlers with a Bowling Arm sub-committee, do however request that Clubs update each members records on the BowlsLink database to reflect if they are using the assistance of a bowling arm. Although this is not mandatory we use this record to contact bowlers with a bowling arm directly to notify them of upcoming Bowling Arm specific events or selection trials etc.

Please note that any member previously registered with a bowling arm would already be listed on the database.

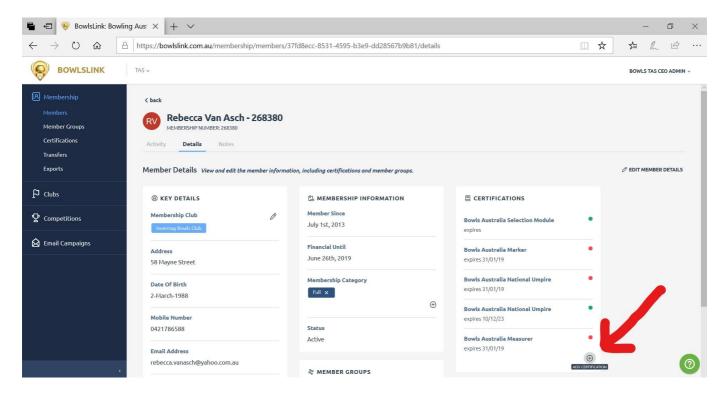
To update a members records can be completed in 4 easy steps.

Step 1

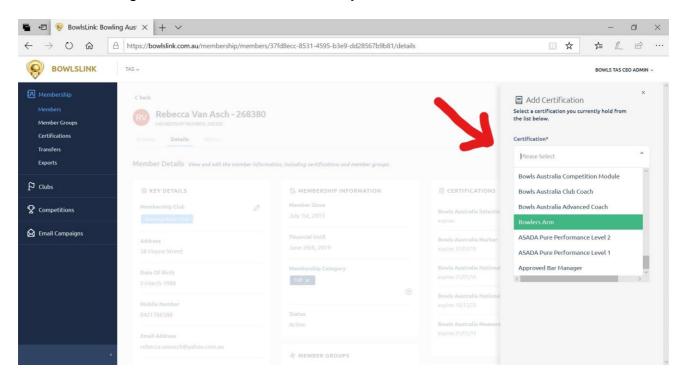
Search for the specific player within your club.

Step 2

Once you have found the member, click on ADD CERTIFICATION

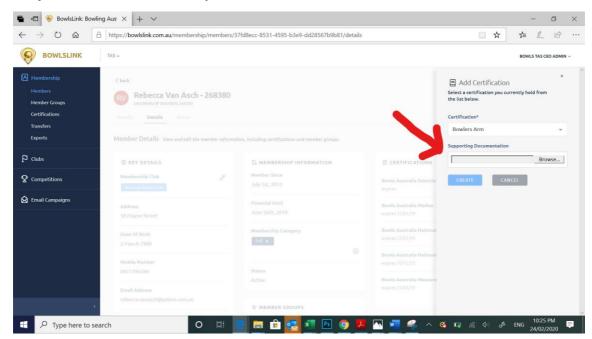


Step 3 Search through the list of Certifications until you find BOWLERS ARM



Step 4

Then just click CREATE and you're all done!



If you have any problems or require any other assistance, please contact Bowls Tasmania directly; <u>ceo@bowlstasmania.com.au</u> or 6331 7436.